

LOCTITE<sup>®</sup> 248™

August 2016

#### **PRODUCT DESCRIPTION**

LOCTITE<sup>®</sup> 248<sup>™</sup> provides the following product characteristics:

Technology	Acrylic
Chemical Type	Dimethacrylate ester
Appearance (uncured)	Blue, wax consistency <sup>LMS</sup>
Appearance (form)	Stick
Fluorescence	Positive under UV light <sup>LMS</sup>
Components	One component -
	requires no mixing
Cure	Anaerobic
Application	Threadlocking
Strength	Medium

LOCTITE<sup>®</sup> 248<sup>TM</sup> is a medium strength anaerobic threadlocking material. It is supplied as a wax-like semi-solid, conveniently packaged in a self-feeding stick applicator. As with liquid anaerobic products, this material develops its cured properties in the absence of air when confined between close fitting metal surfaces. It achieves consistent strength and can be used on a variety of metal substrates. It is particularly well suited for applications where a liquid product may be too fluid to stay on a part or be difficult to apply. It stores easily and allows for direct contact to a threaded part during application to ensure even coverage.

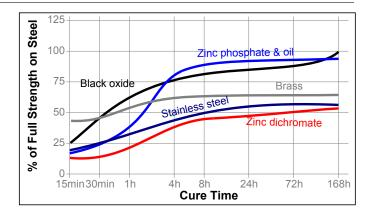
## **TYPICAL PROPERTIES OF UNCURED MATERIAL**

Specific Gravity @ °C	1.03
Unworked Penetration, ISO 2137, 1/10 mm	90 to 140
Melting Point, °C	>65

#### TYPICAL CURING PERFORMANCE

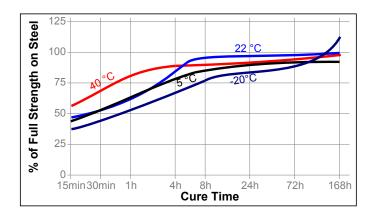
#### Cure Speed vs. Substrate

The rate of cure will depend on the substrate used. The graph below shows the breakloose strength developed with time on M10 black oxide steel bolts and mild steel nuts compared to different materials and tested according to ISO 10964. All samples pre-torqued to  $5 \text{ N} \cdot \text{m}$ . Product applied to bolts only.



#### **Cure Speed vs. Temperature**

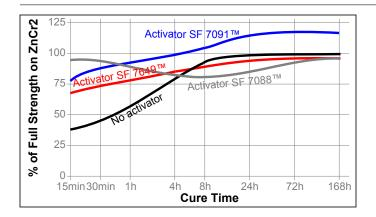
The rate of cure will depend on the temperature. The graph below shows the breakloose strength developed with time at different temperatures on  $3/8 \times 16$  degreased steel nuts & bolts and tested according to ISO 10964. All samples pre-torqued to 5 N·m. Product applied to bolts only.



#### Cure Speed vs. Activator

Where cure speed is unacceptably long due to large gaps, applying activator to the surface may improve cure speed. However, this can reduce ultimate strength of the bond and therefore testing is recommended to confirm effect. The graph below shows the breakloose strength developed with time using Activator SF 7471<sup>TM</sup> and SF 7649<sup>TM</sup> on 3/8 x 16 zinc dichromate nuts and bolts and tested according to ISO 10964. All samples pre-torqued to 5 N·m. Product applied to bolts, activator to nuts.





## **TYPICAL PERFORMANCE OF CURED MATERIAL Adhesive Properties**

Cured for 1 hour @ 25 °C

Breakloose Torque, ISO 10964, Pre-torqued to 5 N·m:					
3/8 x 16 stee	el nuts	(grade	N∙m	≥7 <sup>LMS</sup>	
<ol> <li>and bolts (degreased)</li> </ol>	(grade	5)	(lb.in.)	(≥62)	

#### Cured for 4 hours @ 25 °C

Breakloose Torque, ISO 10964, Pre-torqued to 5 N·m:					
3/8	х	16 stainless	steel	N∙m	≥6 <sup>LMS</sup>
nuts	and b	olts		(lb.in.)	(≥53)

#### Cured for 24 hours @ 25 °C

Breakaway Torque, ISO 10964, Unseated:		
3/8 x 16 steel nuts (grade 2) and bolts	N∙m	13
(grade 5) (degreased)	(lb.in.)	(120)
M10 black oxide bolts and steel nuts	N∙m	23
(degreased)	(lb.in.)	(200)
3/8 x 16 stainless steel nuts and bolts	N∙m	12
(degreased)	(lb.in.)	(110)
Breakloose Torque, ISO 10964, Pre-torqueo	l to 5 N∙m	:
3/8 x 16 steel nuts (grade 2) and bolts	N∙m	8 to 32 <sup>LMS</sup>
(grade 5) (degreased)	(lb.in.)	(70 to 285)
M10 black oxide steel nuts and bolts	N∙m	25
(degreased)	(lb.in.)	(225)
3/8 x 16 stainless steel nuts and bolts	N∙m	18
	(lb.in.)	(160)

Cured for 168 hours @ 22 °C

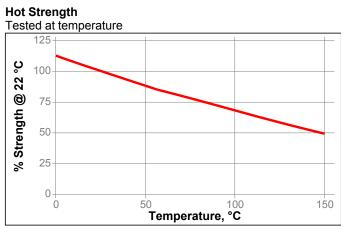
Breakaway Torque, ISO 10964, Unseated, Oil Tolerance: M10 black oxide steel bolts and mild steel nuts degreased and then reoiled in noted oil type. Data presented as a % of unoiled control.

Emulsion Oil: Aquasafe 21	61
Solvent-Based oil: SafeCoat DW 30X	96

# **TYPICAL ENVIRONMENTAL RESISTANCE**

Cured for 72 hours @ 22 °C

Breakloose Torque, ISO 10964, Pre-torqued to 5 N·m: 3/8 x 16 zinc phosphate & oil nuts and bolts

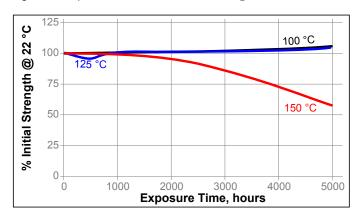


# **Cold Strength**

This product has been tested to -75°C (-100 F). This product may work below this temperature, but has not been tested.

# **Heat Aging**

Aged at temperature indicated and tested @ 22 °C



# Chemical/Solvent Resistance

Aged under conditions indicated and tested @ 22 °C.

		% of initial strength		
Environment	°C	1000 h	5000 h	
Motor oil (MIL-L-46152)	125	90	90	
Gasoline	22	85	65	
Brake fluid	22	100	100	
Water/glycol 50/50	87	95	110	
Ethanol	22	80	75	
Acetone	22	85	75	
B100 Bio-Diesel	22	100	105	
E85 Ethanol fuel	22	80	70	
DEF (AdBlue <sup>®</sup> )	22	95	105	
Sodium Hydroxide, 20%	22	90	75	
Phosphoric Acid, 10%	22	125	140	

# GENERAL INFORMATION

This product is not recommended for use in pure oxygen and/or oxygen rich systems and should not be selected as a sealant for chlorine or other strong oxidizing materials.

For safe handling information on this product, consult the Safety Data Sheet (SDS).

Where aqueous washing systems are used to clean the surfaces before bonding, it is important to check for compatibility of the washing solution with the adhesive. In some cases these aqueous washes can affect the cure and performance of the adhesive.

This product is not normally recommended for use on plastics (particularly thermoplastic materials where stress cracking of the plastic could result). Users are recommended to confirm compatibility of the product with such substrates.

# Directions for use:

### For Assembly

- 1. For best results, clean all surfaces (external and internal) with a LOCTITE<sup>®</sup> cleaning solvent and allow to dry.
- 2. Advance only enough product to use at the time of application.
- 3. Remove any skin that may have formed on the top of the stick.
- 4. Apply sufficient product to fill the threads in the area where the nut will be engaged on the bolt.
- 5. Recap product after use.
- 6. Assemble and tighten as required.

### For Disassembly

- Remove with standard hand tools.
- 2. In rare instances where hand tools do not work because of excessive engagement length, apply localized heat to nut or bolt to approximately 250 °C. Disassemble while hot.

### For Cleanup

1. Cured product can be removed with a combination of soaking in a LOCTITE<sup>®</sup> solvent and mechanical abrasion such as a wire brush.

## Loctite Material Specification<sup>LMS</sup>

LMS dated July 24, 2013. Test reports for each batch are available for the indicated properties. LMS test reports include selected QC test parameters considered appropriate to specifications for customer use. Additionally, comprehensive controls are in place to assure product quality and consistency. Special customer specification requirements may be coordinated through Henkel Quality.

#### Storage

Store product in the unopened container in a dry location. Storage information may be indicated on the product container labeling.

Optimal Storage: 8 °C to 21 °C. Storage below 8 °C or greater than 28 °C can adversely affect product properties. Material removed from containers may be contaminated during use. Do not return product to the original container. Henkel Corporation cannot assume responsibility for product which has been contaminated or stored under conditions other than those previously indicated. If additional information is required, please contact your local Technical Service Center or Customer Service Representative.

#### Conversions

(°C x 1.8) + 32 = °F kV/mm x 25.4 = V/mil mm/25.4 = inches $\mu$ m / 25.4 = mil  $N \ge 0.225 = Ib$  $N/mm \ge 5.71 = Ib/in$ N/mm<sup>2</sup> x 145 = psi MPa x 145 = psi N·m x 8.851 = lb·in  $N \cdot m \ge 0.738 = Ib \cdot ft$ N·mm x 0.142 =  $oz \cdot in$ mPa·s = cP

#### Note:

The information provided in this Technical Data Sheet (TDS) including the recommendations for use and application of the product are based on our knowledge and experience of the product as at the date of this TDS. The product can have a variety of different applications as well as differing application and working conditions in your environment that are beyond our control. Henkel is, therefore, not liable for the suitability of our product for the production processes and conditions in respect of which you use them, as well as the intended applications and results. We strongly recommend that you carry out your own prior trials to confirm such suitability of our product.

Any liability in respect of the information in the Technical Data Sheet or any other written or oral recommendation(s) regarding the concerned product is excluded, except if otherwise explicitly agreed and except in relation to death or personal injury caused by our negligence and any liability under any applicable mandatory product liability law.

# In case products are delivered by Henkel Belgium NV, Henkel Electronic Materials NV, Henkel Nederland BV, Henkel Technologies France SAS and Henkel France SA please additionally note the following:

In case Henkel would be nevertheless held liable, on whatever legal ground, Henkel's liability will in no event exceed the amount of the concerned delivery.

#### In case products are delivered by Henkel Colombiana, S.A.S. the following disclaimer is applicable:

The information provided in this Technical Data Sheet (TDS) including the recommendations for use and application of the product are based on our knowledge and experience of the product as at the date of this TDS. Henkel is, therefore, not liable for the suitability of our product for the production processes and conditions in respect of which you use them, as well as the intended applications and results. We strongly recommend that you carry out your own prior trials to confirm such suitability of our product.

Any liability in respect of the information in the Technical Data Sheet or any other written or oral recommendation(s) regarding the concerned product is excluded, except if otherwise explicitly agreed and except in relation to death or personal injury caused by our negligence and any liability under any applicable mandatory product liability law.

In case products are delivered by Henkel Corporation, Resin Technology Group, Inc., or Henkel Canada Corporation, the following disclaimer is applicable:

The data contained herein are furnished for information only and are believed to be reliable. We cannot assume responsibility for the results obtained by others over whose methods we have no control. It is the user's responsibility to determine suitability for the user's purpose of any production methods mentioned herein and to adopt such precautions as may be advisable for the protection of property and of persons against any hazards that may be involved in the handling and use thereof. In light of the foregoing, Henkel Corporation specifically disclaims all warranties expressed or implied, including warranties of merchantability or fitness for a particular purpose, arising from sale or use of Henkel Corporation's products. Henkel Corporation specifically disclaims any liability for consequential or incidental damages of any kind, including lost profits. The discussion herein of various processes or compositions is not to be interpreted as representation that they are free from domination of patents owned by others or as a license under any Henkel Corporation patents that may cover such processes or compositions. We recommend that each prospective user test his proposed application before repetitive use, using this data as a guide. This product may be covered by one or more United States or foreign patents or patent applications.

#### Trademark usage

Except as otherwise noted, all trademarks in this document are trademarks of Henkel Corporation in the U.S. and elsewhere.  $^{\textcircled{0}}$  denotes a trademark registered in the U.S. Patent and Trademark Office.

Reference 1.2